Dear Parents,

Welcome to PREPARED, our new on-line course for First Communion Preparation, *Signs of Grace, You are Loved*.

Parents will watch the three 35-minute videos called *Presence* at the start of Lesson 1, Lesson 2, and Lesson 3. Use the discussion questions in the study guide; these can be viewed or printed.

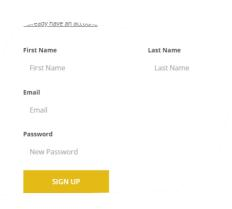
Children will complete all 8 sessions with their parent(s). Each lesson will take about 30-40 minutes. Parents, please note that you and your child can follow Miss Mary together as she reads each lesson aloud, or you can read the lesson to your child instead. You can be confident that, either way, you will enjoy this time together.

Please click the link in the email to enroll and then follow the steps below. (Unless you have more than one child receiving the sacrament at this time please do not use the link to enroll more than once. We only have one coupon per child, so using multiple emails to enroll the same child would use a code that belongs to a different student. Thanks!)

Step 1: Click Enroll Free

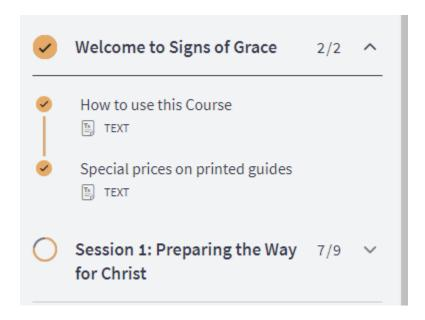


**Step 2:** Enter your child's name and email address and then click *Sign Up*. Set up a password for yourself.



**Step 3:** Once you are in the course, please click on *Welcome to Signs of Grace* on the left and begin reading the welcome message.

You can order a hard-copy student activity book which has fun activities, stickers, etc., as well as the student guide, if you wish (optional).



**Step 4:** Click on Session 1: Preparing the Way for Christ



**PARENT VIDEO** 

View or download the study guide.




Begin watching the 35 min video called *Presence, God is with Us.* You may want to watch this with your entire family!

## PARENT/CHILD

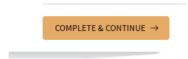
To start the student lesson, first click on Let's Pray and Introduction.



View or Print the pdfs under the videos. Read along with Miss Mary or read to your child using the pdf.



Continue working through Lesson 1. Always click this link to continue to the next screen.



**Step 5**. Continue working through all the other 7 sessions.

You can leave at any time. When you return to the site, simply login and click RESUME COURSE:



At the end of the course, you can print out a certificate of completion.